Self Contained Ice Machine 160 kg

EF 156 XSafe

Scotsman

Self Contained Ice Machine 160 kg

Item #:
Project:
Quantity:



FEATURES

- Produces granular shape ice flakes, 80% hardness. Ice scoop holder safely positioned in ice-storage bin.
- Resistant stainless steel exterior.
- Advanced diagnostics computerized control.
- Front panel in & out airflow (air-cooled model only) for built-in installa-
- Front access condenser air filter, removable and washable (air cooled version). Easily accessible, front panel mount, ON-OFF Switch.
- Easy, front panel access to technical / service area of the machine. Routine maintenance visible alarm light on front panel.
- Ergonomically designed ice storage access, with disappearing door. Door-closing movement dampening system.
- PWD Progressive Water Discharge: pumps excess residual water up to a distance of 15 meters.
- XSafe: natural sanitation system, integrated inside the ice maker and operating automatically 24/7 to keep equipment clean & safe.

CONDENSING **SYSTEM**

Air cooled Water cooled

REFRIGERANT **GAS**

R134a

INTERNAL BIN CAPACITY

60 kg

VOLTAGE V/Hz/ph

230/50/1

RTIFICATION





FF 156 Flake ice

Residual water content 25%



OPERATING REQUIREMENTS Minimum

10 43 Air temperature Water temperature 1 bar (14 psi) 5 bar (70 psi) Water pressure -10% +10% Electrical voltage

ORTANT NOTICE:

els and specifications are subjec ge without notice. This spec sheet is meant for commercial purpose only. For technical documentation please refer to our service manuals. www.scotsman-ice.it www.scotsman-ice.com

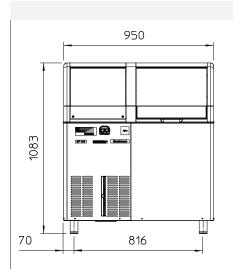
Maximum

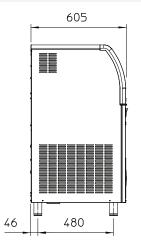
EF 156 XSafe

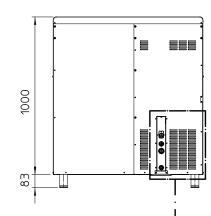
Scotsman® Ice Systems

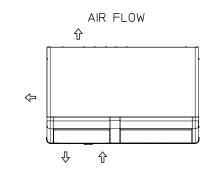
Self Contained Ice Machine 160 kg

Item #:
Project:
Quantity:









UNIT OF MEASUREMENT: mm

- 1. 25/32" OD OVERFLOW DRAIN
- 2. 3/4" GAS WATER INLET
- 3. 3/4" GAS WATER OUTLET WATER COOLED UNIT ONLY
- 4. 3/4" GAS WATER INLET WATER COOLED UNIT ONLY
- 5. CORD SET

					•		 	
	-	7	7		- 4	•		
338	249	194	149	43			∐ 264	
	5 (2) (9 (<u> </u>			

UNIT DATA
Size (W x D x H)

Net weight

950 x 605 x 1083 mm

SHIPPING DATA

Carton (W x D x H) 1030 x 680 x 1170 mm

Weight 90 kg

		24 h ice production kg °C Amb. / °C Water			Energy consumption (*)		Water usage (*)	Instant power	Compressor	Circuit wires	Max. fuse size	
Version		10°C/10°C	21°C/10°C	32°C/21°C	kWh/	kWh/ 24h	l/h	W	w	No. x Ømm²	A	
	Voltage	kg	kg	kg	100 kg							
EF 156 AS	230/50/1	160	150	118	11.0	13.0	5.2	590	1570	3 x 1.5	10	
EF 156 WS	230/50/1	158	148	130	9.2	12.0	42.0	500	1570	3 x 1.5	10	

(*) Data refer to 32°C Amb. / 21°C Water temperature conditions

77 kg